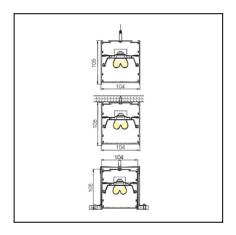


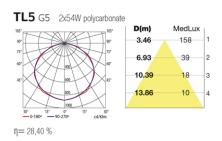


## INFINITE AD-0666-14-00



The photograph may not match the reference exactly. Please read the product description to identify the finish.





Download photometric file .ldt /.ies

### **DESCRIPTION**

Linear fluorescent luminaires for suspended lighting, surface mounted, trimless recessed or trimmed recessed installation. Available in versions for one or two 36W, 54W or 80W T5 H.O. lamps. Housing produced in extruded aluminium, cover made of injected aluminium, polycarbonate or double parabolic diffusers and reflector made of high grade aluminium. Finish in grey and white. All lights are supplied with covers and electrical ballast. A wide selection of optional accessories are available for connecting several units.

### **TECHNICAL CHARACTERISTICS**

Type:	Ceiling fixture
IP Protection degrees:	IP20
Lampholder:	2 x G5
Power (W):	G5 54
Total power consumption (W):	105.1
Voltage / Frequency:	230V/50-60Hz
Warranty (Years):	2
Units per box:	1
Net Weight (Kg):	3.725
EAN:	0,00



### **MATERIALS / FINISHES**

Structure material: Extruded Diffuser material: Polycarbonate

aluminium

Structure finish: Grey Diffuser finish: Opal

### **GEAR**

Gear included: Yes, electronic



### ACT-9091-N3-00



Steel cord

Structure material: Steel

### ACT-9090-14-00



Power supply unit

Structure material: Injected aluminium

Structure finish: White

### ACT-9097-00-00



Profile union kit

Structure material: Steel

### ACT-9151-14-M1



L-shape connector kit + PC cover

IP20

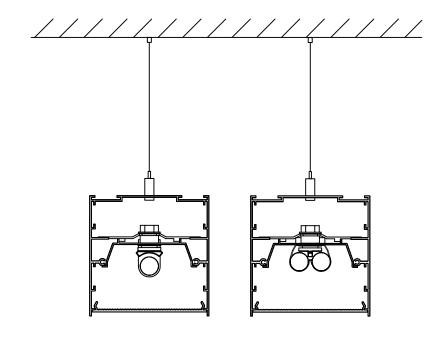
### ACT-9155-14-M1

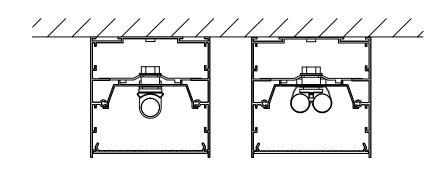


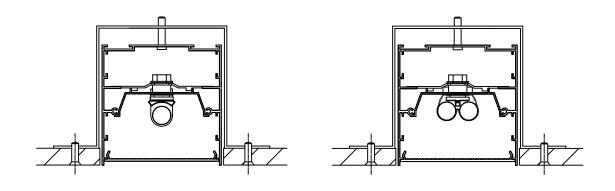
T-shape connector kit + PC cover

IP20

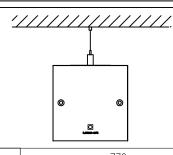
## INFINITE STANDARD TRIMLESS



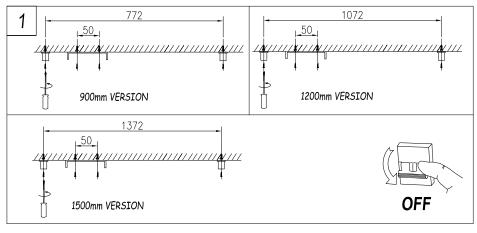


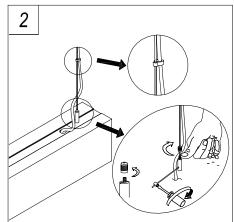


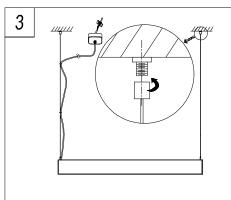


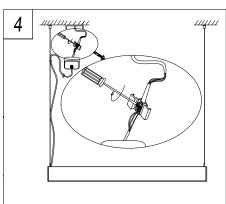


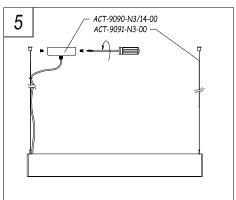
## SUSPENDIDA / SUSPENDED

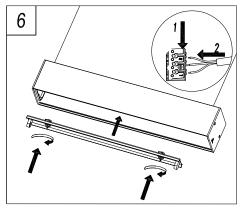


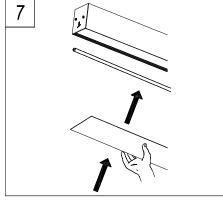


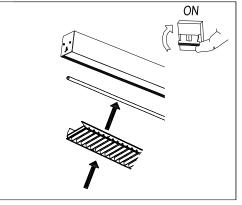


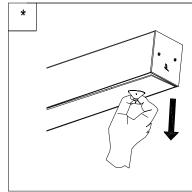


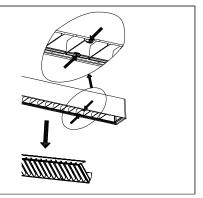




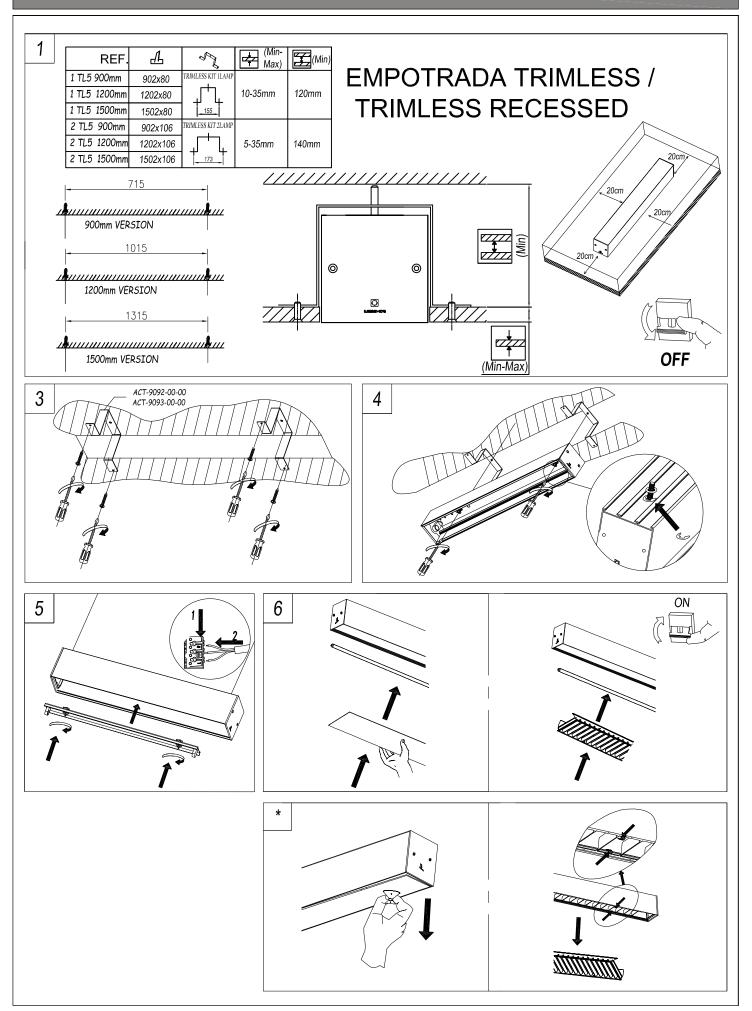




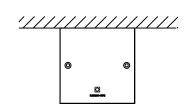




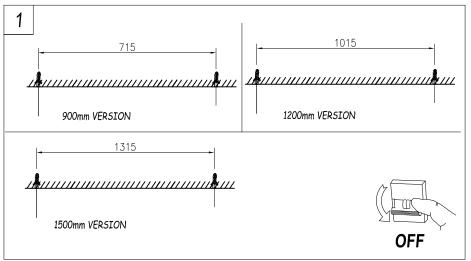


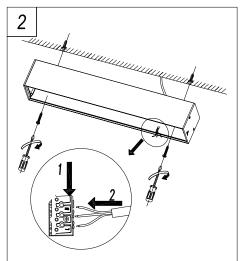


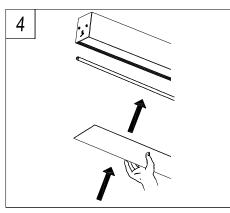


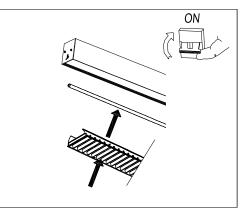


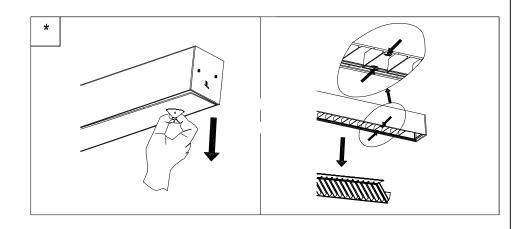
## ADOSADA / SURFACE MOUNTED



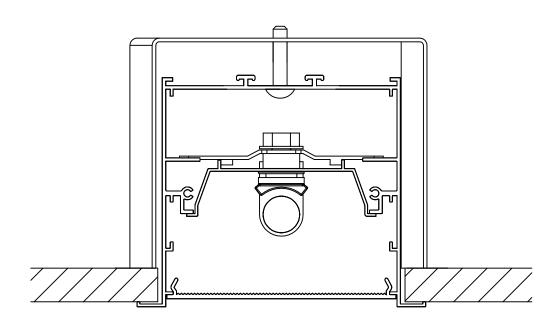


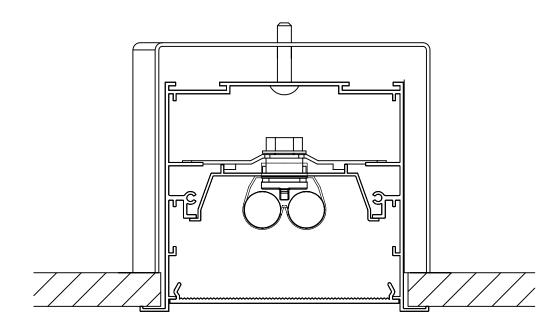




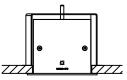


# INFINITE STANDARD TRIM

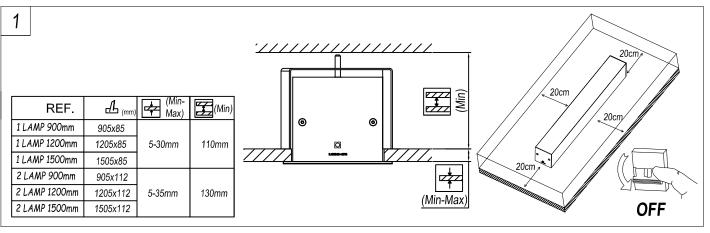


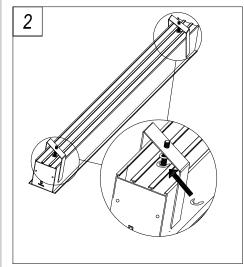


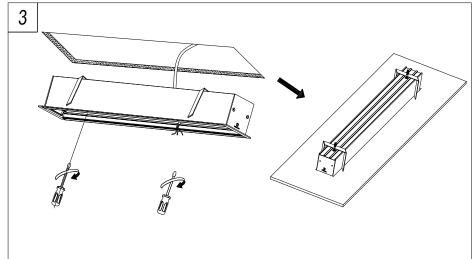


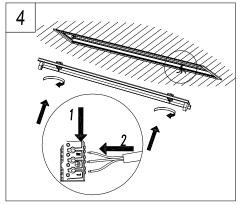


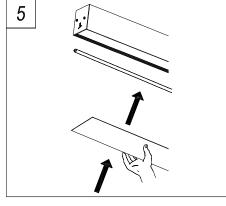
### EMPOTRADA TRIM / TRIM RECESSED

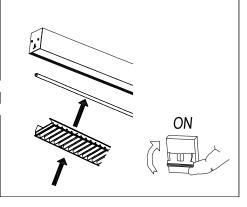


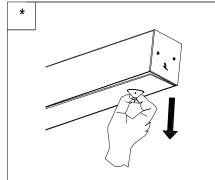


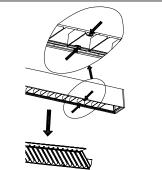






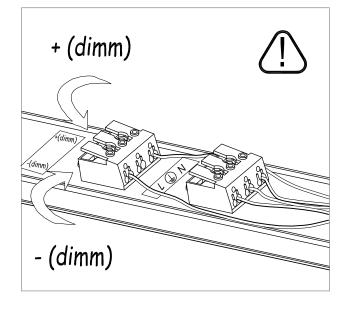




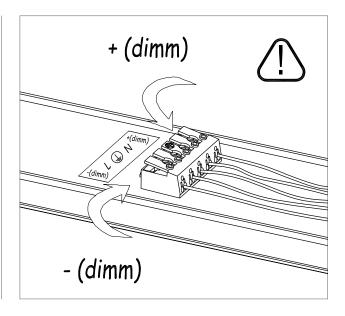




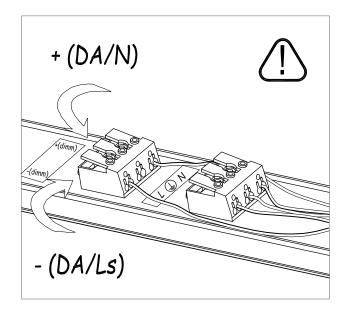
## 1-10V 1TL5



## 1-10V 2TL5



## TOUCH & DALI 1TL5



## TOUCH & DALI 2TL5

